# **CHECK VALVE**



# **RUBBER FLAPPER CHECK VALVE**



### SIMPLICITY IN DESIGN NO MAINTENANCE REQUIRED NON-SLAM PERFORMANCE

## **DESCRIPTIONS**

Valves are manufactured and tested in accordance with MSS-SP-71 class 250 and EN 12334 PN 16. The unique design of rubber flapper disc with the hi-strength fabric reinforced which creates an elastic spring effort to close-against the flow, combined with the tilted body seat (closing angle 35 ) act to reduce the closing time, minimize the water hammer and flow reversal. The simplicity in design, three components (Body, Disc & Cover) in one valve, and disc, hinge & pin are integral in one piece with fully special rubber encapsulated offer for maintenance free, 1,000,00 continuous cycles tested with no sign of wear or distortion to the valve dise and seat, Body and Cover are Ductile iron. This walve will operate trouble free for a longer period compared to conventional check valves.



## **FEATURES**

- Sizes are available from DN 50 mm.
- DN 600 mm.(2"-24")
- Flange driling to suit ANSI B16.1, EN 1092, BS 10, ANSI B16.5, AS 2129 and JIS.
- Optional accessories : Proximity switch, Backflow actuator,
- Air release plug on the cover.

#### www.scivalve.com



SCI CORPORATION Co.,Ltd. Factory: 1/12 Moo 2, Samutsakorn Industrial Estate, Soi 7, Rama 2 Road, Tahsai, Muang, Samutsakorn 74000, Thailand Tel: (6634)440-130 Fax: (6634)440-137 E-mail: sci@scivalve.com

## **APPLICATIONS**

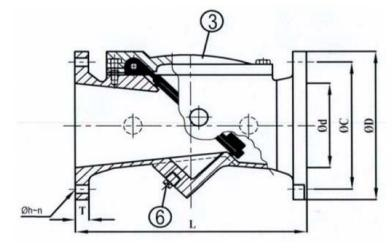
Suitable for all type of water, air and steam 100 °C (For higher temperature, consult factory)



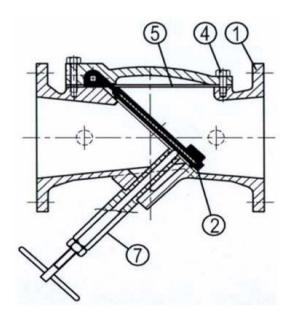
# **CHECK VALVE**



# **DESIGN SPECIFICATIONS**



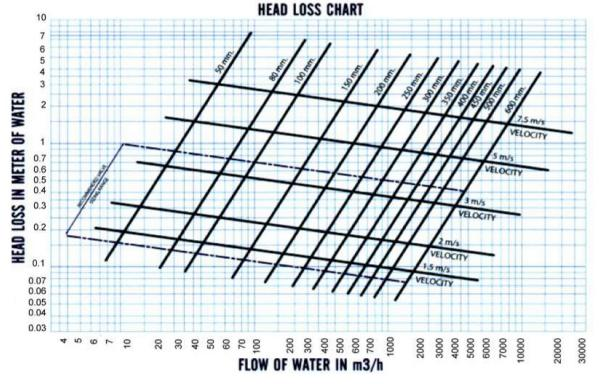
#### INSTALLATION DIMENSIONS



SIZE Ød in mm		L	ANSI B16.1 CL 125					
			ØD	ØC	Øh	n	т	
2	(50)	8	6	4 3/4	3/4	4	5/8	
3	(80)	9 1/2	7 1/2	6	3/4	4	3/4	
4	(100)	11 1/2	9	7 1/2	3/4	8	15/16	
6	(150)	15	11	9 1/2	7/8	8	1	
8	(200)	19 1/2	13 1/2	11 3/4	7/8	8	1 1/8	
10	(250)	24 1/2	16	14 1/4	1	12	1 3/16	
12	(300)	27 1/2	19	17	1	12	1 1/4	
14	(350)	31	21	18 3/4	1 1/8	12	1 3/8	
16	(400)	32	23 1/2	21 1/4	1 1/8	16	1 7/16	
18	(450)	38	25	22 3/4	1 1/4	16	1 9/16	
20	(500)	42	27 1/2	25	1 1/4	20	1 11/16	
24	(600)	48	32	29 1/2	1 3/8	20	1 7/8	

### MATERIALS OF CONSTRUCTION

NO.	PARTS	MATERIAL	ASTM DESIGNATION	BS SPEC	
1	Body	Ductile Iron	A536 Grade 65-45-12	EN1563-EN-GJS-500-7	
2	Disc Steel&Rubber(Buna N)		A36& D2000 AA7008	1506&2494	
3	Cover	Ductile Iron	A536 Grade 65-45-12	EN1563-EN-GJS-500-7	
4	Cover Bolt	Zinc Coated Steel	A 307 Grade B	4882	
5	Cover Gasket	Rubber EPDM/NBR	D 2000 AA7008	2494	
6	Plug	Malleable Iron	A 47	-	
7	Backflow Actuator -		-	-	



#### www.scivalve.com



SCI CORPORATION Co., Ltd. Factory: 1/12 Moo 2, Samutsakorn Industrial Estate, Soi 7, Rama 2 Road, Tahsai, Muang, Samutsakorn 74000, Thailand Tel: (6634)440-130 Fax: (6634)440-137 E-mail: sci@scivalve.com

#### 2/2

ISO 9001:2015 File No.438881 QM ISO 14001:2015 File No.438881 UM